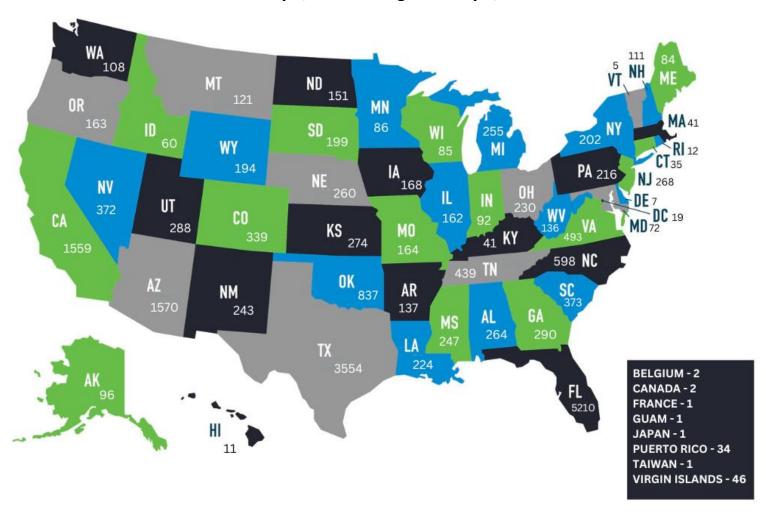


CP® Examination Data States Represented at Time of Certification January 1, 1977 through January 1, 2025



| Total Certified Paralegals since January 1, 1977 | 21,252 |
|---|--------|
| Total Active Certified Paralegals as of January 1, 2025 | 6,863 |

CP® CERTIFICATION STATISTICS

Effective with the 2018 CP® examination structure, the exam consists of the Knowledge Exam administered year-round, and Skills Exam administered during the months of February, April, July, and October. All candidates must take and pass the Knowledge Exam before receiving authorization to take the Skills Exam. To learn more about certification, please visit our website at https://nala.org/certification/.

Knowledge Exam

| 2023 | Candidates | Passed | 2024 | Candidates | Passed |
|-----------|------------|--------|-----------|------------|--------|
| January | 33 | 17 | January | 70 | 32 |
| February | 50 | 23 | February | 0** | 0** |
| March | 59 | 32 | March | 0** | 0** |
| April | 62 | 31 | April | 77 | 34 |
| May | 59 | 31 | May | 40 | 23 |
| June | 62 | 34 | June | 69 | 39 |
| July | 64 | 31 | July | 60 | 34 |
| August | 42 | 30 | August | 62 | 33 |
| September | 66 | 31 | September | 47 | 27 |
| October | 49 | 32 | October | 46 | 23 |
| November | 25 | 11 | November | 33 | 17 |
| December | 77 | 49 | December | 36 | 20 |
| Total | 648 | 352 | Total | 540 | 282 |

Skills Exam

| 2023 | Candidates | New CPs | 2024 | Candidates | New CPs |
|----------|------------|---------|----------|------------|---------|
| February | *0 | *0 | February | 105 | 67 |
| April | 149 | 103 | April | 66 | 38 |
| July | 131 | 62 | July | 114 | 64 |
| October | 131 | 69 | October | 117 | 54 |
| Total | 411 | 234 | Total | 402 | 223 |

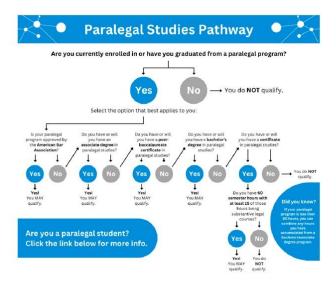
Total Certified Paralegal candidates examined through December 31, 2024 = 38,517

^{*}Testing centers were unavailable during this testing window.

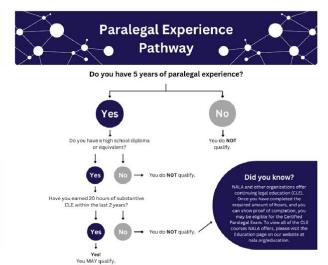
^{**}Due to launching a new Knowledge Exam, the standard setting process occurred, and no testing was available in February or March 2024. Click here for more details.

CP® EXAM ELIGIBILITY CATEGORY STATISTICS

Candidates for certification must meet one of the following requirements outlined below in Categories 1, 2, or 3 at the time of filing an application form.







| Paralegal Studies Pathway (Category 1) | 2023 | 2024 |
|---|------|------|
| ABA Approved | 78% | 67% |
| Associate Degree | 75% | 55% |
| Post-Baccalaureate Certificate | 67% | 17% |
| Bachelor's Degree | 67% | 50% |
| Certification Program | 68% | 50% |

| Bachelor's Degree Pathway (Category 2) | 2023 | 2024 |
|--|------|------|
| Bachelor's degree + one year of experience or 15 semester hours of substantive paralegal courses | 76% | 63% |

| Paralegal Experience Pathway (Category 3) | 2023 | 2024 |
|---|------|------|
| Five years of experience + GED/ High School + 20 hours of substantive CLE | 79% | 61% |